ISSN (Print) : 2319-5940 ISSN (Online): 2278-1021



International Journal of Advanced Research in Computer and Communication Engineering Vol. 2, Issue 9, September 2013

An Improved Version of LEACH: Three Levels Hierarchical Clustering LEACH Protocol (TLHCLP) for Homogeneous WSN

Himanshu Taneja¹ and Parvinder Bhalla² MTECH Scholar, ECE Deptt, Institute of Science and Technology, Klawad, India¹ Professor, ECE Deptt., Institute of Science and Technology, Klawad, India²

Abstract: Wireless sensor networks have recently attracted significant attention for many military and civil applications, such as target tracking, surveillance and security management. Wireless sensors nodes have limited energy resources and are usually deployed in environments where recharging or replacement of the battery is either impossible or too costly. Therefore, energy resources for wireless sensor networks should be managed wisely to extend the lifetime of networks. There are several number of energy efficient protocols which have been used to prolong the network lifetime of the wireless sensor networks. These protocols can further be improved to achieve better results. In this paper, "an energy efficient three level hierarchical clustering protocol" for wireless sensor networks is proposed. The fundamental concept of this protocol is that there is a pre-defined radius around the Base Station (located at centre), some nodes are inside the radius and others are outside the radius. Cluster Heads which are outside the radius find the nearest Cluster Head which is inside the radius and send data to it. Then these inside Cluster Heads aggregate the data and send it to the Base Station. The proposed scheme is compared against LEACH protocol. Simulations have been conducted to evaluate these protocols and favorable results are obtained. Our results show that TLHCLP improves network lifetime by an order of magnitude compared with LEACH.

Keywords: Clustering, network lifetime, LEACH, routing protocols, wireless sensor networks.

1. INTRODUCTION

A wireless sensor network consists of small devices, which Today, wireless sensor networks are widely used in the collect information by cooperating with each other. These small sensing devices are called nodes [1] which consist of CPU (for data processing), memory (for data storage), battery (for energy) and transceiver (for receiving and sending signals or data from one node to another), as shown in Figure 1. The size of each sensor node varies with applications. For example, in some military or surveillance applications it might be microscopically small.

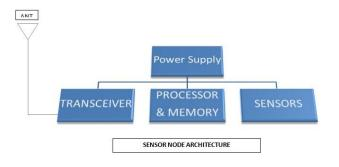


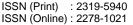
Figure 1. Sensor Node Architecture

commercial and industrial areas such as for e.g. environmental monitoring, habitat monitoring, healthcare, process monitoring and surveillance. For example, in a military area, we can use wireless sensor networks to monitor an activity. If an event is triggered, these sensor nodes sense it and send the information to the base station (called sink) by communicating with other nodes.

In WSNs the only source of life for the nodes is the battery. Communicating with other nodes or sensing activities consumes a lot of energy in processing the data and transmitting the collected data to the sink. In many cases (e.g. surveillance applications), it is undesirable to replace the batteries that are depleted or drained of energy. This paper, therefore, trying to find power-aware and enhanced system lifetime protocols for wireless sensor networks in order to overcome such energy efficiency problems.

The rest of paper is organized into six sections. Section 2 is about radio propagation model used, Section 3 will discuss about LEACH. Section 4 describes about improved protocol TLHCLP. Section 5 includes system design and parameters for LEACH and TLHCLP protocol.

Copyright to IJARCCE www.ijarcce.com 3610





International Journal of Advanced Research in Computer and Communication Engineering Vol. 2, Issue 9, September 2013

Section 6 includes simulation results and comparison cluster members. This protocol is divided into rounds; each between LEACH and TLHCLP. Section 7 concludes the paper

2. ENERGY DISSIPATION RADIO MODEL

We assume a simple model for the radio hardware energy dissipation where the transmitter dissipates energy to run the radio electronics and the power amplifier, and the receiver dissipates energy to run the radio electronics, as shown in Figure 2. Depending on the distance between the transmitter and receiver, both the free space (d2 power loss) and the multi path fading (d4 power loss) channel models are used. If the distance is less than a threshold crossover distance, the free space model is used; otherwise, the multi path model is used. Thus, to transmit a k-bit message a distance d, the radio expends:

$$E_{Tx}(k, d) = E_{Tx-elec}(k) + E_{Tx-amp}(k, d)$$

$$E_{Tx}(k, d) = E_{elec} * k + \varepsilon_{fs} * k * d^{2} \cdot d < do (2)$$

$$E_{Tx}(k, d) = E_{elec} * k + \varepsilon_{mp} * k * d^{4} \cdot d > do (3)$$
(1)

The electronics energy E_{elec} depends on factors such as the digital coding, modulation, filtering, and spreading of the signal, whereas the amplifier energy depends distance to the receiver and the acceptable bit-error rate. For the experiments described in this paper, the communication energy parameters are set as:

$$E_{Rx}(k) = E_{Rx-elec}(k)$$

$$E_{Rx}(k) = E_{elec} *k$$

$$(5)$$

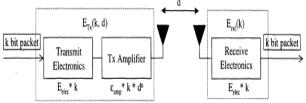


Figure 2 Radio Energy Dissipation Model [3]

3. **LEACH**

Low Energy Adaptive Clustering Hierarchy (LEACH) is the first hierarchical cluster-based routing protocol for wireless sensor network [3] which partitions the nodes into clusters, in each cluster a dedicated node with extra privileges called Cluster Head (CH) as shown in figure 3,CH is responsible for creating and manipulating a TDMA (Time division multiple access) schedule and sending aggregated data from nodes to the BS where these data is needed using CDMA (Code division multiple access). Remaining nodes are

round consists of two phases:

In the **Set up phase**, all the sensors within a network group themselves into some cluster regions by communicating with each other through short messages. At a point of time one sensor in the network acts as a cluster head and sends short messages within the network to all the other remaining sensors. The sensors choose to join those groups or regions that are formed by the cluster heads, depending upon the signal strength of the messages sent by the cluster heads. Sensors interested in joining a particular cluster head or region respond back to the cluster heads by sending a response signal indicating their acceptance to join. Thus the set-up phase completes.

$$T(n) = \left\{ \frac{P}{1 - P\left(r \bmod \frac{1}{P}\right)} n \in G \right\}$$

As soon as a cluster head is selected for a region, all the cluster members of that region send the collected or sensed data to the cluster head. The cluster head transmits this collected data to the base station which completes the second phase, called the **Steady State Phase** [4].

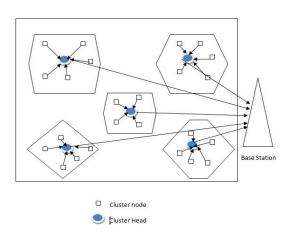
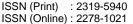


Figure 3: LEACH Protocol Architecture.

Although LEACH protocol acts in a good manner, it suffers from many drawbacks such like;

- CH selection is randomly, that does not take into account energy consumption.
- It can't cover a large area.
- · CHs are not uniformly distributed; where CHs can be located at the edges of the cluster.

Since LEACH has many drawbacks, there is a requirement to make this protocol performance better.





International Journal of Advanced Research in Computer and Communication Engineering Vol. 2, Issue 9, September 2013

4. THREE LEVEL HIERARCHICAL CLUSTERING LEACH PROTOCOL (TLHCLP)

In our improved version of LEACH protocol, we introduced a Three Level Hierarchical LEACH Protocol, the Hierarchy contains;

- Cluster Nodes at Level 1 (responsible only for gathering data from environment and send it to the CH),
- Cluster Heads at Level 2 (the nodes which is located outside from a pre-defined radius to the Base Station),
- Cluster Heads at Level 3 (the nodes which is located inside a pre-defined radius to the Base Station), as shown in figure 4.

In the LEACH, the CH is always on receiving data from cluster members, CH dies earlier than the other nodes in the cluster because of its operation of receiving, sending and overhearing. When the CH die, the cluster will become useless because the data gathered by cluster nodes will never reach the base station. In our protocol, besides transmitting data directly from CH to base station, CH sends data to the other cluster head which is inside a pre-defined radius, so that transmitting energy is less dissipated.

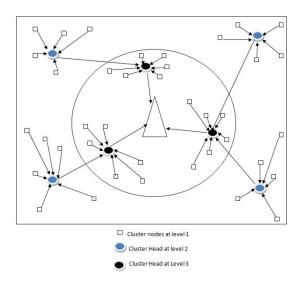


Figure 4 Three Level Hierarchical Clustering Protocol Architecture

5. SYSTEM DESIGN

To validate the performance of TLHCLP protocol, we simulate LEACH and TLHCLP protocol and utilize a network with 100 nodes randomly deployed between (x=0, y=0) and (x=100, y=100) and base station at (50,50). Radius for TLHCLP protocol is set to 30m. The bandwidth of channel is set to 1 Mb/s; each data message is 500 bytes long. The initial power of all nodes is considered to be 0.5J.

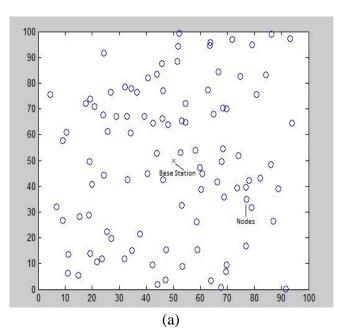
Characteristics of the test network is shown in Table 1 and Parameters values are shown in Table 2.

Table 1 Characteristics of the Test Network

PARAMETERS			
Number of Nodes	100		
Network Size	100m*100m		
Base Station Location	(50,50)		
Radio Propagation Speed	3*10 ⁸ m/s		
Processing Delay	50 μs		
Initial Energy of node	0.5J		

Table 2 Radio Parameters Values

Description	Parameter	Value
Crossover distance	d_0	86.6m
Radio Electronics Energy	E _{elec}	50nJ/bit
Energy for Beam Forming	E_{DA}	5nJ/bit
Radio Amplifier Energy	$\begin{array}{c} E_{fs} \\ E_{mp} \end{array}$	10pJ/bit/m ² 0.0013/bit/m ⁴
Antenna Gain Factor	$G_{t,}G_{r}$	1
Antenna height above the ground	h _t , h _r	1.5m
Bit Rate	R_b	1Mbps



Sensor network models of 100 nodes for both the LEACH and TLHCLP is shown in figure 5. Base station is located at

ISSN (Print) : 2319-5940 ISSN (Online) : 2278-1021



International Journal of Advanced Research in Computer and Communication Engineering Vol. 2, Issue 9, September 2013

centre. Radius for TLHCLP is set to 30m, the nodes which are shown by green colour in fig 5(b) is inside the radius.

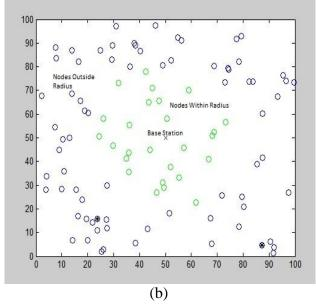
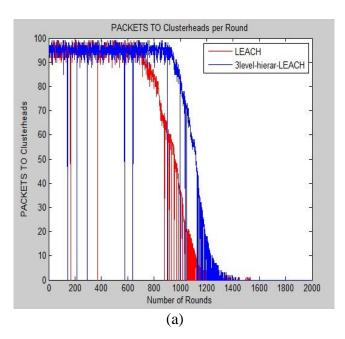


Figure 5: Sensor Network Models (a) LEACH (b) TLHCLP

6. Simulation Results: Comparison between TLHCLP & LEACH

A. Throughput

Throughput is represented in terms of packets sent from nodes to cluster head and from cluster heads to base station. As the network operation progresses further, nodes start dying. With decreasing nodes, packets transmission from nodes to base station also decreases.



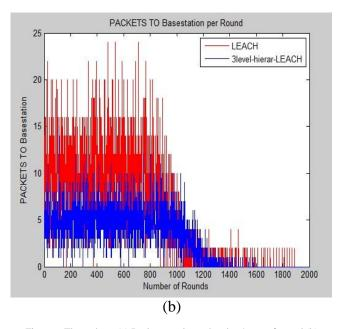
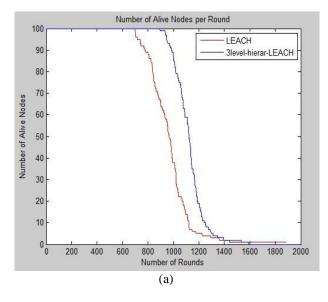


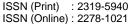
Figure 6 Throughput (a) Packets to cluster heads v/s no. of round (b)

Packets to Base station v/s no. of round

B. Network Lifetime

The lifetime of TLHCLP and LEACH protocol is compared in Figure 6 (a) and 6 (b) on the basis of number of alive nodes per round and number of dead nodes per round respectively. From the figures it can be seen that the lifetime of network is prolonged for a time. The main energy saving of protocol is due to reduction in the distance between the cluster heads and base station and thus reducing the transmission energy.







International Journal of Advanced Research in Computer and Communication Engineering Vol. 2, Issue 9, September 2013

This results in a substantial reduction of the overall energy dissipation of the system. Hence, higher energy efficiency of the protocol is achieved.

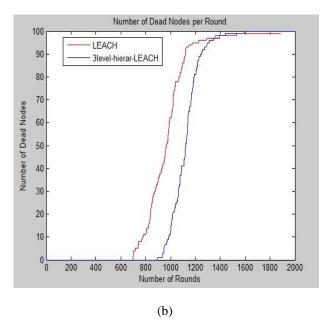


Figure 7 Lifetime Comparison (a) Number of alive nodes per round (b) Number of dead nodes per round

C. LIFETIME IMPROVEMENT

From the simulation result shown above, an improvement table is drawn in table number 4 in which lifetime improvement percentage is shown on the basis of first node dead, half nodes alive and all nodes dead. Based on the observations of the table an improvement graph is shown in figure 8 which shows that there is an overall improvement in network lifetime when TLHCLP is compared with LEACH.

Table 4: Improvement Table

NODES STATUS	LEACH	TLHCLP	Lifetime Improvement
First Node dead	650	925	42.30%
Half nodes alive	950	1230	29.47%
All nodes dead	1230	1480	20.32%

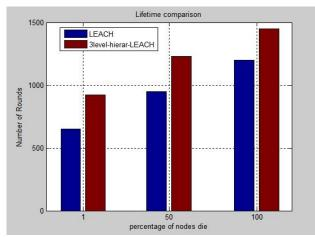


Figure 8: Improvement graph

7. CONCLUSIONS

In this paper we considered a well known protocol for wireless sensor networks called LEACH protocol which is the first and the most important protocol in wireless sensor network which uses cluster based broadcasting technique. Followed by a new version of LEACH protocol called Three Level Hierarchical Clustering LEACH Protocol (TLHCLP). From the simulation results, we can draw following conclusions.

In Leach Protocol

- First Node dies approximately at 900th round
- All Nodes dies approximately at 1250th round But in TLHCLP
- First node dies approximately at 925th round
- All nodes dies approximately at 1500th round

Hence TLHCLP outperforms LEACH Protocol as expected and network lifetime is improved.

REFERENCES

- [1] Akyildiz, I. F., Su, W., Sankarasubramaniam, Y. and Cayirci, E., 2002. "A survey on Sensor Networks," IEEE Communications Magazine, vol. 40, No. 8, pp. 102-114.
- [2] W. Heinzelman, J. Kulik, and H. Balakrishnan, "Adaptive Protocols for Information Dissemination in Wireless Sensor Networks", Proc. 5th ACM/IEEE Mobicom Conference (MobiCom '99), Seattle, WA, pp. 174-85, August 1999.
- [3] W. Heinzelman, A. Chandrakasan and H. Balakrishnan, "Energy-efficient Communication Protocol for Wireless Microsensor Networks", Proceeding of the 33rd Hawaii International Conference on System Sciences, January 2000.
- [4] W. Heinzelman, A. Chandrakasan, and H. Balakrishnan, "An application specific protocol architecture for wireless micro sensor networks", IEEE Transaction on Wireless Networking, vol. 1, no. 4, pp. 660-670, Oct. 2002.
- [5] S. Lindsey, C. Raghavendra, "PEGASIS: Power- efficient Gathering in Sensor Information Systems", IEEE Aerospace Conference Proceedings, Vol. 3, 9-16 pp. 1125-1130, 2002.
- [6] A. Manjeshwar and D. P. Agrawal, "APTEEN: A Hybrid Protocol for Efficient Routing and Comprehensive Information Retrieval in Wireless Sensor Networks", Proc. Int'l. Workshop on Parallel and Distributed

ISSN (Print) : 2319-5940 ISSN (Online) : 2278-1021



International Journal of Advanced Research in Computer and Communication Engineering Vol. 2, Issue 9, September 2013

Computing Issues in Wireless Networks and Mobile Computing, April 2002.

- [7] C. Li, M. Ye, G. Chen, J. Wu, "An energy-efficient unequal clustering mechanism for wireless sensor networks", Proceedings of the 2nd IEEE International Conference on Mobile Ad-hoc and Sensor Systems MASS'05, 2005
- [8] O. Younis, S. Fahmy, "An experimental study of routing and data aggregation in sensor networks", Proceedings of the 2nd IEEE International Conference on Mobile Ad-hoc and Sensor Systems MASS'05, 2005.
- [9] Y. He, Y. Zhang, Y. Ji, X.S. Shen, "A new energy efficient approach by separating data collection and data report in wireless sensor networks", Proceedings of the International Conference on Communications and Mobile Computing, 2006.
- [10] Y. Kiri, M. Sugano, M. Murata, "On characteristics of multi-hop communication in large-scale clustered sensor networks", IEICE Transactions on Communications E90-B, 2007.
- [11] M. Qin, R. Zimmermann: VCA, "An energy- efficient voting-based clustering algorithm for sensor networks", Journal of Universal Computer Science 13(1), 2007.
- [12] M. Yebari, T. Addali, A.Z.Sadouq and M. Essaaidi, "Energy conservation challenges in Communication Protocols for Wireless Sensors Networks: State-of-The- Art Study", International journal on Information and Communication Technologies, Vol. 1, No. 1-2, January-June 2008, pp. 29-35.
- [13] StanislavaSoro, Wendi B. Heinzelman, "Cluster head election techniques for coverage preservation in wireless sensor networks", Journal of Ad Hoc Networks 7, pp. 955–972, 2009.

Copyright to IJARCCE www.ijarcce.com 3615